#### 11 - 24 July 2023

# **Bi-WEEKLY REPORT** Emerging Markets Analysis



# COUNTRIES IN FOCUS: Türkiye & Cyprus

### TÜRKIYE .....1

The CBRT continues its long way to policy normalization, raising its key rate by another 250 bps to 17.5% (up 900 bps cumulatively since June)

The CBRT's cautious approach to monetary policy tightening is dictated, *inter alia*, by the private sector's high indebtedness

### CYPRUS ......2

Albeit moderating, due to strong headwinds -- especially rising interest rates -- GDP growth in Cyprus should remain resilient in FY:23, at 3.2%, continuing to outperform the euro area average

The Cypriot tourism sector continues its recovery towards pre-pandemic levels

The continuation of some big infrastructure projects, together with strong RRF-backed investment in nonconstruction projects, should compensate for softer private consumption in the period ahead

APPENDIX:	
DETAILED MACROECONOMIC DATA	3
REGIONAL SNAPSHOT: MACROECONOMIC INDICATORS	5
FINANCIAL MARKETS	6

NBG – Economic Analysis Division https://www.nbg.gr/en/group/studies-and-economic-analysis

#### **Emerging Markets Analysis**

Head:

Konstantinos Romanos-Louizos

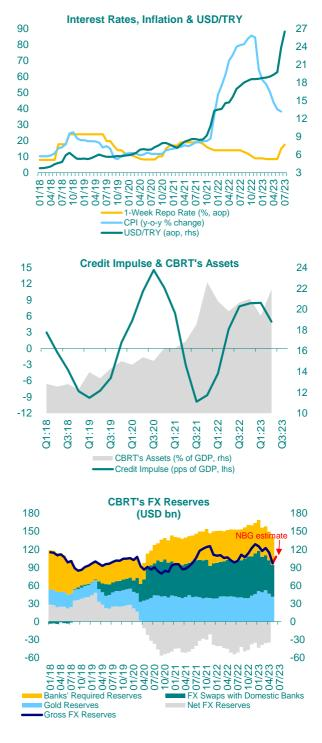
↓ +30 210 33 41 225
☑ romanos.louizos.k@nbg.gr

#### **Georgios Ntinenis**

**└** +30 210 33 41 434
⊠ ntinenis.georgios@nbg.gr

Türkiye





	24 July	/ 3-N	ΛF	6-	MF	12-M F	
O/N TLREF (%)	16.1	23	23.0		5.0	25.0	
TRY/USD	26.92 27.90		29.30		30.80		
Sov. Spread (2027, bps)	364	38	380		360	320	
	24 July	/ 1-V	/ %	Y	۲ <b>D</b> %	2-Y %	
ISE 100	6,695	1	1.4		1.5	395.4	
	2020	2021	20	22	2023F	2024F	
Real GDP Growth (%)	2.0	11.4	5	.6	3.3	2.9	
Inflation (eop, %)	14.6	36.1	64	.3	54.5	30.0	
Cur. Acct. Bal. (% GDP)	-4.4	-0.9	-5	.3	-5.6	-4.0	
Fiscal Bal. (% GDP)	-3.4	-2.7	-0	.9	-4.8	-3.8	

Sources: Reuters, CBRT, BDDK, Turkstat & NBG estimates

**The CBRT continues its long way to policy normalization**. In mid-July, the CBRT raised its key rate by another 250 bps to 17.5%, bringing the total hikes since the change of guard at the helm of the CBRT, in June, to 900 bps. Recall that in the wake of his re-election and in a bid to calm markets, which were expecting return to more conventional policies, President Erdoğan appointed former banker in the US, H. G. Erkan, as the CBRT's new Governor -- the 5<sup>th</sup> since 2019.

The reversal in interest rates has been complemented by tighter monthly growth limits on several loan categories and partial roll-back of macroprudential regulations stemming dollarization, including cutting the ratio of TRY securities banks must hold against FX deposits and introducing a minimum reserve requirement rate on FX-protected deposits.

Nevertheless, with the policy moves falling short of market expectations, which had been for the policy rate moving faster close to the inflation rate (up 38.2% y-o-y in June), and the CBRT having reportedly stopped FX interventions, the TRY has been continuing to depreciate, hitting a new low of c. 27.0 against the USD, down 25.0% since the Presidential runoff and 30.0% y-t-d.

Considering the deeply negative real *ex-post* policy rate and the size of the monetary stimulus injected into the economy, authorities have a long way to go before Türkiye's imbalances get effectively unwind. Recall that, in light of the structural external deficit (largely stemming from Türkiye's complete reliance on imports to cover its energy needs), the ultra-accommodative monetary policy authorities have been pursuing over the past years has trapped the economy into a vicious cycle of weakening TRY (down 35% against the USD between end-2021 and the May '23 elections and 80% in FY:18-22) and high inflation (up 71.6% in FY:22 and c. 25.0% in FY:18-22), which was, however, has been accompanied by strong GDP growth (up 4.5% in FY:18-22).

Worryingly, the CBRT is short of ammunition to defend the ailing TRY during the adjustment period, as -- despite recent trends -- its net FX reserves remain negative. This means that authorities would have to continue relying on non-market financing flows from Türkiye's partners - including GCC states, especially UAE, which recently pledged to buy Turkish sukuk bonds worth up to USD 8.5bn, and Russia -- to close the external financing gap, at least in the short-term.

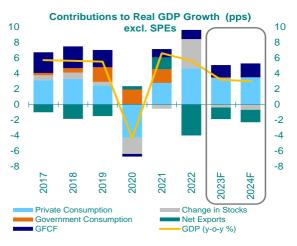
Importantly, Türkiye's low gross public debt (c. 32.0% of GDP) provides ample fiscal space to ensure the orderly unwinding of the sizeable monetary stimulus and help minimize the social cost of the adjustment. In this context, authorities are currently proceeding with a mass easing in incomes policy (partially funded by indirect tax hikes), which, nonetheless, could delay further much-needed disinflation.

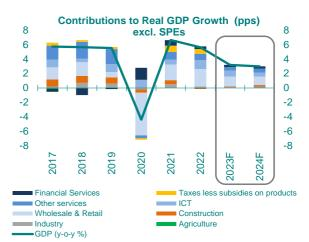
Leaving aside political considerations (see below), the CBRT's cautious approach to policy normalization should be mainly attributed to its bid to safeguard macro-financial stability. Indeed, in the event of a drastic withdrawal of excess liquidity from the market, the already highly debtburdened private sector (with a total exposure of c. 185% of GDP, over 40% of which is FX-denominated) would see its debt repayment capacity coming under (further) severe strain, stressing, *inter alia*, banks, given the latter's tight liquidity position (with a loan-to-deposit ratio of 98%).

Looking ahead, we expect the CBRT to continue hiking rates cautiously, while slowly unwinding its (complex) macro-prudential regulations protecting the TRY (but most likely not the FX-protected deposit scheme). As a result, we see the policy rate at 25.0% by end-2023 and remaining at that level by end-2024, although we recognize that visibility remains in poor in the absence of forward guidance, especially given Erdoğan's track record of sudden populist policy shifts. Worryingly, despite Erdoğan's re-election, the political factor is expected to remain at play at least until the March '24 local elections.

## Cyprus

BBB / Ba1 / BBB (S&P/ Moody's / Fitch)







	24 July	3-M	F	6-	MF	12-M F	
1-M EURIBOR (%)	3.5	3.9	9	3.9		3.6	
EUR/USD	1.11	1.1	0	1.11		1.13	
Sov. Spread (2028, bps)	100	10	0	97		92	
	24 July	1-W	%	YTD %		2-Y %	
CSE 100	117	0.0	6	3	0.4	77.0	
	2020	2021	20	22	2023F	2024F	
Real GDP Growth (%)	-4.4	6.6	5	.6	3.2	3.0	
Inflation (eop, %)	-1.1	4.8	7	.9	2.1	2.2	
Cur. Acct. Bal. (% GDP)	-10.1	-6.8	-9	.1	-8.0	-6.7	
Fiscal Bal. (% GDP)	-5.8	-2.0	2	.1	2.0	2.2	

Sources: Reuters, CYSTAT & NBG estimates

Albeit moderating, due to strong headwinds -- especially rising interest rates -- GDP growth in Cyprus should remain resilient in FY:23, at 3.2%, continuing to outperform the euro area average Despite weakening global growth, economic expansion in Cyprus should continue to be underpinned by strong (export) growth in tourism and business services (accounting for c. 14.0% and 35.0% of FY:22 GDP, respectively) and their positive spillover to the economy.

Indeed, following a strong rebound in tourism activity in FY:22, which came despite the virtual annihilation of inflows from Russia (accounting for 26.8% of tourists in FY:21), the sector should continue towards full recovery to pre-pandemic levels this year -- growing, however, at a more moderate pace than in FY:22 -- thanks to still strong pent-up demand and authorities' efforts for market diversification. Confirming the favourable outlook, tourist arrivals were up 32% y-o-y in January-May, falling slightly behind the levels seen during the same period in 2019.

At the same time, despite the adverse impact of EU sanctions against Russia, external demand for business (mainly ICT, shipping & financial) services should continue to grow at a solid -- yet slower than in FY:22 -- pace, supported by the expansion of the sector's base. Recall that there has been a massive relocation of foreign (especially Russian, Ukrainian & Belarusian) companies in Cyprus, with more than 1100 firms with 9000 employees having been locally registered during the previous year.

Importantly, investment in non-construction projects is expected to accelerate this year, following the implementation of the RRF Plan (with Cyprus due to receive funds worth 5.0% of its FY:21 GDP in 2021-26). At the same time, strong external demand for real estate and the continuation of some big infrastructure projects (mainly in the areas of energy and tourism) should sustain construction activity in FY:23, largely compensating for softer domestic demand for residences.

On the other hand, private consumption is unlikely to gain much steam in the short-term, in view of rising interest rates (see below), and elevated -- yet gradually easing -- inflation. Private consumption would have been much weaker, had it not been for partial wage indexation (an increase of 4.4% was implemented in January 2023, covering c. 45% of employees) and full indexation of pensions. Note that the labour market has shown resilience, supported by the expansion of labour-intensive services sectors, with the unemployment rate projected to ease further to 6.5% in FY:23 from 6.8% in FY:22, well below pre-pandemic levels.

Fiscal policy should remain neutral in FY:23. Indeed, solid tax revenue growth and the phasing-out of the measures mitigating the impact of high inflation should broadly compensate for stronger-than-nominal GDP growth in the public wage bill and the pick-up in public investment.

All said, we see GDP growth moderating to 3.2% in FY:23 from 5.6% in FY:22, well above the euro area average (up c. 1.0%). Assuming that inflation stabilizes at normal levels in FY:24, we see economic activity gaining momentum, with the underlying growth rate easing, nonetheless, slightly to 3.0%, close to its long-term potential, due to a weaker carry-over effect (projected at 0.9 pps versus 1.5 pps in the previous year).

Worryingly, despite recent deleveraging, private sector's indebtedness remains high (at 248% of GDP at end-2021, well above the euro area average of 144%), posing a strong downside risk to economic outlook, in view of rising interest rates (note that the bulk of debt contracts in Cyprus have variable interest rates). Importantly, however, domestic banks' strong capitalisation and highly liquid positions provide a line of defense against financial stress. Delays in the execution of the country's RRF plan and stickier-than-assumed inflation could also drag overall economic growth lower in the period ahead.

## DETAILED MACROECONOMIC DATA

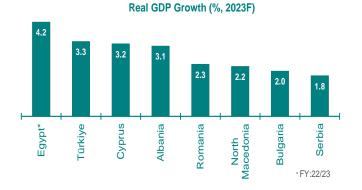
	TÜRKIYE				
	2020	2021	2022	2023f	2024f
	Real Sector	r			
Nominal GDP (USD million)	719,168	815,755	905,475	969,188	1,100,398
GDP per capita (USD)	8,601	9,633	10,568	11,182	12,555
GDP growth (real, %)	2.0	11.4	5.6	3.3	2.9
Unemployment rate (%, aop)	13.2	12.0	10.5	10.0	10.0
	Prices and Ban	king			
Inflation (%, eop)	14.6	36.1	64.3	54.5	30.0
Inflation (%, aop)	12.3	19.3	71.6	48.8	41.4
Loans to the Private Sector (% change, eop)	34.8	37.0	54.5		
Customer Deposits (% change, eop)	33.0	51.5	68.0		
Loans to the Private Sector (% of GDP)	70.8	67.6	50.4		
Retail Loans (% of GDP)	16.8	14.5	11.2		
Corporate Loans (% of GDP)	54.1	53.1	39.2		
Customer Deposits (% of GDP)	62.1	65.5	53.1		
Loans to Private Sector (% of Cust. Deposits)	114.1	103.2	94.9		
Foreign Currency Loans (% of Total Loans)	34.2	42.2	32.6		
	External Accou	unts			
Merchandise exports (USD million)	168,378	224,686	252,416	261,842	282,672
Merchandise imports (USD million)	206,252	253,999	342,899	359,689	373,822
Trade balance (USD million)	-37,874	-29,313	-90,483	-97,847	-91,150
Trade balance (% of GDP)	-5.3	-3.6	-10.0	-10.1	-8.3
Current account balance (USD million)	-31,888	-7,232	-48,405	-53,981	-43,467
Current account balance (% of GDP)	-4.4	-0.9	-5.3	-5.6	-4.0
Net FDI (USD million)	4,456	6,874	8,412	9,253	10,641
Net FDI (% of GDP)	0.6	0.8	0.9	1.0	1.0
International reserves (USD million)	93,277	111,181	128,736	125,000	135,800
International reserves (Months <sup>a</sup> )	4.9	4.7	3.3	3.9	4.2
	Public Finan	се			
Primary balance (% of GDP)	-0.8	-0.2	1.1	-2.1	-1.0
Fiscal balance (% of GDP)	-3.4	-2.7	-0.9	-4.8	-3.8
Gross public debt (% of GDP)	39.7	41.8	31.7	33.0	32.5
	External Debt				
Gross external debt (USD million)	429,177	437,281	458,699	490,000	520,000
Gross external debt (% of GDP)	59.7	53.6	50.7	50.6	47.3
External debt service (USD million)	70,931	74,311	80,000	85,000	90,000
External debt service (% of reserves)	76.0	66.8	62.1	68.0	66.3
External debt service (% of exports)	37.5	27.6	25.4	26.0	25.5
	Financial Marke	ets			
Policy rate (Effective funding rate, %, eop)	17.0	14.0	9.0	25.0	25.0
Policy rate (Effective funding rate, %, aop)	10.5	17.6	12.6	16.1	25.0
10-Y T-bill rate (%, eop)	12.5	23.1	9.9	19.0	17.0
Exchange rate: USD (eop)	7.43	13.32	18.69	29.00	32.00
Exchange rate: USD (aop)	7.02	8.89	16.57	23.80	30.50

f: NBG forecasts; a: months of imports of GNFS

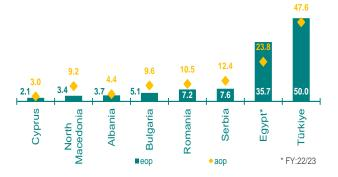
	CYPRUS				
	2020	2021	2022	2023f	2024f
	Real Sector				
Nominal GDP (EUR million)	21,896	24,019	27,006	28,714	30,252
GDP per capita (EUR)	24.548	26.677	29.669	31.202	32,548
GDP growth (real, %)	-4.4	6.6	5.6	3.2	3.0
Unemployment rate (%, aop)	7.6	7.5	6.8	6.6	6.1
	Prices and Bank	ing			
Inflation (%, eop)	-1.1	4.8	7.9	2.1	2.2
Inflation (%, aop)	-0.6	2.4	8.4	3.0	2.3
Loans to the Private Sector (% change, eop)	-5.6	-5.0	-12.1		
Customer Deposits (% change, eop)	-0.6	5.4	2.8		
Loans to the Private Sector (% of GDP)	132.0	114.3	89.3		
Retail Loans (% of GDP)	61.2	50.9	42.6		
Corporate Loans (% of GDP)	70.8	63.4	46.7		
Customer Deposits (% of GDP)	188.0	180.7	165.3		
Loans to Private Sector (% of Deposits)	70.2	63.2	54.0		
Foreign Currency Loans (% of Total Loans)					
	External Accourt	nts			
Merchandise exports (EUR million)	2,969	3,590	4,570	4,527	4,646
Merchandise imports (EUR million)	7,180	7,907	10,454	10,660	10,928
Trade balance (EUR million)	-4,211	-4,318	-5,884	-6,133	-6,282
Trade balance (% of GDP)	-19.2	-18.0	-21.8	-21.4	-20.8
Current account balance (EUR million)	-2,202	-1,638	-2,463	-2,308	-2,038
Current account balance (% of GDP)	-10.1	-6.8	-9.1	-8.0	-6.7
Net FDI (EUR million)	7,454	4,369	8,143	10,382	12,977
Net FDI (% of GDP)	34.0	18.2	30.2	36.2	42.9
International reserves (EUR million)					
International reserves (Months <sup>a</sup> )					
	Public Finance	e			
Primary balance <sup>b</sup> (% of GDP)	-3.7	-0.2	3.6	3.6	3.8
Fiscal balance <sup>b</sup> (% of GDP)	-5.8	-2.0	2.1	2.0	2.2
Gross public debt (% of GDP)	113.8	101.2	86.5	80.5	72.7
	External Debt				
Gross external debt (EUR million)	175,543	168,003	180,003	178,003	176,003
Gross external debt (% of GDP)	801.7	699.5	666.5	619.9	581.8
External debt service (EUR million)					
External debt service (% of reserves)					
External debt service (% of exports)					
	Financial Market	s			
Policy rate (ECB refinancing rate, %, eop)	0.0	0.0	2.5	4.0	3.0
Policy rate (ECB refinancing rate, %, aop)	0.0	0.0	0.7	3.7	3.6
3-Y T-bill rate (%, eop)	-0.1	-0.2	2.6	3.8	3.6
Exchange rate: USD (eop)	1.221	1.137	1.070	1.100	1.140
Exchange rate: USD (aop)	1.142	1.183	1.053	1.093	1.120

f: NBG forecasts; a: months of imports of GNFS; b: cash basis

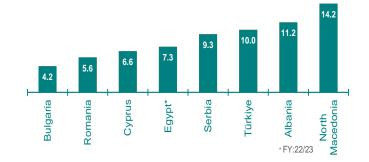
### **REGIONAL SNAPSHOT: MACROECONOMIC INDICATORS**



Headline inflation (%, 2023F)



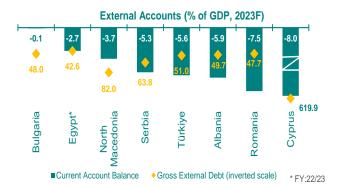
Unemployment (%, 2023F, aop)



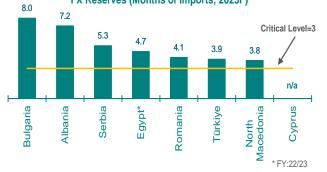


Public Finance (% of GDP, 2023F)



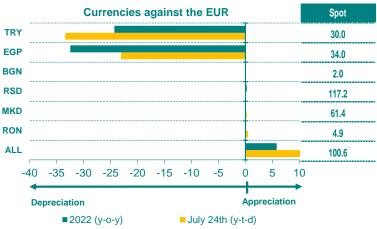


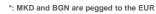


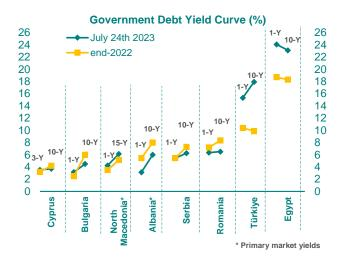


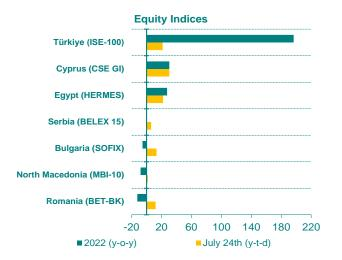
Sources: National Sources & NBG estimates

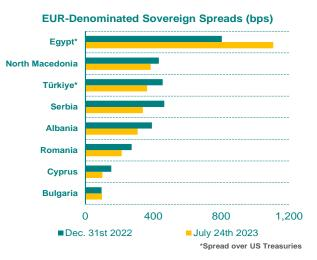
### **REGIONAL SNAPSHOT: FINANCIAL MARKETS**



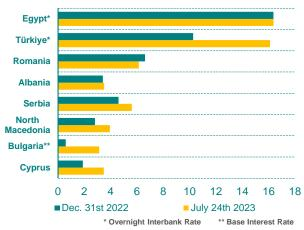












Sources: Reuters & NBG estimates

DISCLAIMER: This report has been produced by the Economic Research Division of National Bank of Greece S.A., which is regulated by the Bank of Greece and the Hellenic Capital Market Commission, and is provided solely as a sheer reference for the information of experienced and sophisticated investors who are expected and considered to be fully able to make their own investment decisions without reliance on its contents, i.e. only after effecting their own independent enquiry from sources of the investors' sole choice. This report does not constitute investment research or a research recommendation, and as such, it has not been prepared under legal requirements designed to promote investment research independence. The information contained in this report does not constitute the provision of investment advice and under no circumstances is it to be used or considered as an offer or an invitation to buy or sell or a solicitation of an offer or invitation to buy or sell or enter into any agreement with respect to any security, product, service or investment. No information or opinion contained in this report is sufficient to support an investment decision - and should constitute any representation or warranty as to future performance of any financial instrument, credit, currency rate or other market or economic measure. Past performance is not necessarily a reliable guide to future performance. It is duly stated that investments products include investment risks, among which the risk of losing part of or the entire capital invested. National Bank of Greece S.A. and/or its affiliates shall not be liable in any matter whatsoever for any consequences (including but not limited to any direct, indirect or consequential losses, loss of profits and damages) of any reliance on or usage of this report and accepts no legal responsibility to any investor who directly or indirectly receives this report. The final investment decision must be made by the investor and the responsibility for the investment must be taken by the investor.

Any data provided in this report has been obtained from sources believed to be reliable but has not been independently verified. Because of the possibility of error on the part of such sources, National Bank of Greece S.A. does not guarantee the accuracy, timeliness or usefulness of any information. Information and opinions contained in this report are subject to change without notice and there is no obligation to update the information and opinions contained in this report. The National Bank of Greece S.A. and its affiliate companies, its representatives, its managers and/or its personnel or other persons related to it, accept no responsibility, or liability as to the accuracy, or completeness of the information contained in this report, or for any loss in general arising from any use of this report including investment decisions based on this report. This report does not purport to contain all the information that a prospective investor may require. Recipients of this report should independently evaluate particular information and opinions and seek the advice of their own professional and financial advisers in relation to any investment, financial, legal, business, tax, accounting or regulatory issues before making any investment or entering into any transaction in relation to information and opinions discussed herein.

National Bank of Greece S.A. has prepared and published this report wholly independently of any of its affiliates and thus any commitments, views, outlook, ratings or target prices expressed in these reports may differ substantially from any similar reports issued by affiliates which may be based upon different sources and methodologies. This report is not directed to, or intended for distribution to use or use by, any person or entity that is a citizen or resident of or located in any locality, state, country or other jurisdiction where such distribution, publication, availability or use would be contrary to any law, regulation or rule. This report is protected under intellectual property laws and may not be altered, reproduced or redistributed, or passed on directly or indirectly, to any other party, in whole or in part, without the prior written consent of National Bank of Greece. All the views expressed in this report accurately reflect author's personal views solely, about any and all of the subject issues. Further, it is certified that no part of any of the report author's compensation was, is, or will be directly or indirectly related to the specific or views expressed in this report.